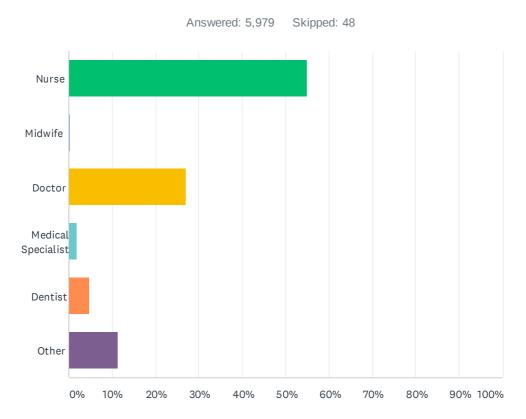
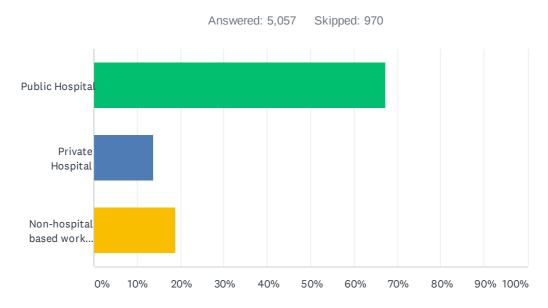
Q2 Which category best describes your occupation?



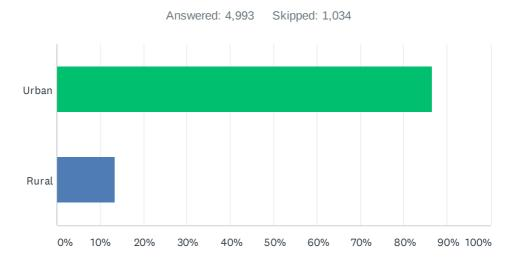
ANSWER CHOICES	RESPONSES	
Nurse	55.01%	3,289
Midwife	0.17%	10
Doctor	26.91%	1,609
Medical Specialist	1.91%	114
Dentist	4.80%	287
Other	11.21%	670
TOTAL		5,979

Q3 What is your primary work setting?



ANSWER CHOICES	RESPONSES	
Public Hospital	67.31%	3,404
Private Hospital	13.90%	703
Non-hospital based work setting	18.79%	950
TOTAL		5,057

Q4 What is your primary work location?



ANSWER CHOICES	RESPONSES	
Urban	86.66%	4,327
Rural	13.34%	666
TOTAL		4,993

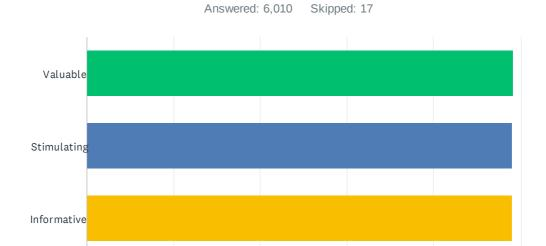
1

0

5

4

Q5 "Overall, CORE Advanced was...

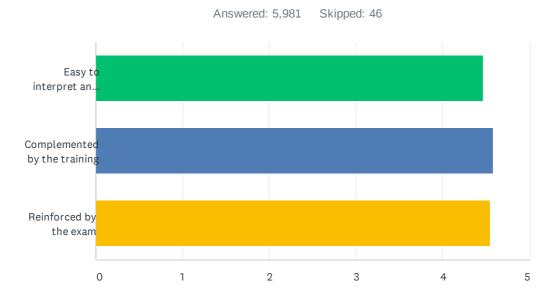


	STRONGLY DISAGREE		DISAGREE	NEUTRAL	AGREE	STRONGLY TOTAL AGREE		WEIGHTED AVERAGE
Valuable		1.95% 117	0.03%	0.38% 23	14.81% 890	82.82% 4,976	6,008	4.9
Stimulating		2.00% 119	0.13% 8	1.04% 62	18.63% 1,111	78.20% 4,664	5,964	4.9
Informative		1.96% 117	0.08% 5	0.65% 39	15.98% 953	81.31% 4,848	5,962	4.9

2

3

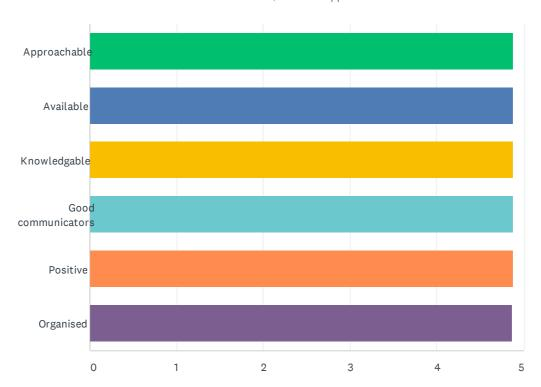
Q6 "I found that the pre-reading was...



	STRONGLY DISAGREE	DISAGREE	NEUTRAL	AGREE	STRONGLY AGREE	TOTAL	WEIGHTED AVERAGE
Easy to interpret and apply	0.82% 49	0.45% 27	5.35% 319	37.20% 2,220	56.18% 3,352	5,967	4.47
Complemented by the training	0.82% 49	0.30% 18	3.80% 226	29.96% 1,783	65.12% 3,875	5,951	4.58
Reinforced by the exam	0.81% 48	0.32% 19	4.70% 278	31.49% 1,861	62.67% 3,703	5,909	4.55

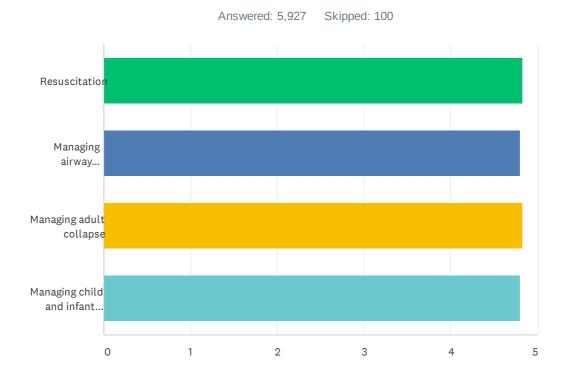
Q7 "Overall, the instructors were...





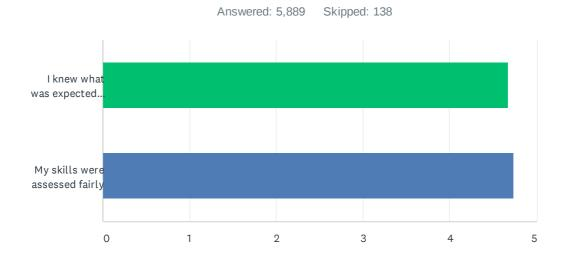
	STRONGLY DISAGREE	DISAGREE	NEUTRAL	AGREE	STRONGLY AGREE	TOTAL	WEIGHTED AVERAGE
Approachable	0.91% 55	0.00%	0.12% 7	7.75% 466	91.22% 5,485	6,013	4.88
Available	0.92% 55	0.00%	0.15%	8.02% 481	90.92% 5,456	6,001	4.88
Knowledgable	0.92% 55	0.00%	0.15%	7.52% 451	91.41% 5,483	5,998	4.89
Good communicators	0.92% 55	0.00%	0.33%	7.58% 455	91.17% 5,469	5,999	4.88
Positive	0.92% 55	0.00%	0.13%	7.32% 439	91.63% 5,496	5,998	4.89
Organised	0.92% 55	0.00%	0.30% 18	8.80% 528	89.98% 5,396	5,997	4.87

Q8 "On the face-to-face training, I had a chance to practice and demonstrate the skill of...



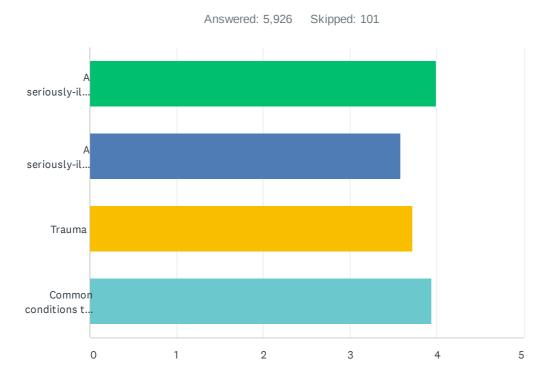
	STRONGLY DISAGREE	DISAGREE	NEUTRAL	AGREE	STRONGLY AGREE	TOTAL	WEIGHTED AVERAGE
Resuscitation	0.78% 46	0.02% 1	0.08% 5	13.44% 796	85.68% 5,075	5,923	4.83
Managing airway obstruction/apnoea	0.79% 47	0.08%	0.34%	15.42% 912	83.36% 4,931	5,915	4.80
Managing adult collapse	0.78% 46	0.02%	0.14%	13.80% 816	85.27% 5,043	5,914	4.83
Managing child and infant collapse	0.78% 46	0.02%	0.49% 29	15.49% 916	83.22% 4,920	5,912	4.80

Q9 "With the assessments, I felt that...



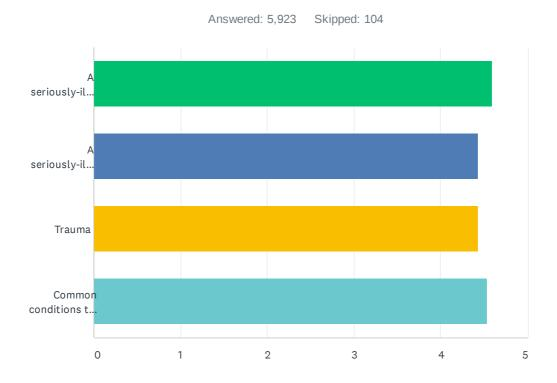
	STRONGLY DISAGREE	DISAGREE	NEUTRAL	AGREE	STRONGLY AGREE	TOTAL	WEIGHTED AVERAGE
I knew what was expected of me	0.87% 51	0.19% 11	1.22% 72	25.23% 1,483	72.49% 4,261	5,878	4.68
My skills were assessed fairly	0.84% 49	0.03%	0.65% 38	20.91% 1,223	77.57% 4,538	5,850	4.74

Q10 "Before doing the course, I was confident that I could provide early management for...



	STRONGLY DISAGREE	DISAGREE	NEUTRAL	AGREE	STRONGLY AGREE	TOTAL	WEIGHTED AVERAGE
A seriously-ill adult	0.90% 53	3.58% 212	17.04% 1,009	51.71% 3,061	26.77% 1,585	5,920	4.00
A seriously-ill child	2.32% 137	11.91% 704	29.25% 1,729	37.13% 2,195	19.39% 1,146	5,911	3.59
Trauma	1.49% 88	8.05% 475	27.90% 1,646	41.59% 2,454	20.97% 1,237	5,900	3.72
Common conditions that could lead to cardiac arrest	0.86% 51	4.22% 249	19.70% 1,163	50.66% 2,991	24.56% 1,450	5,904	3.94

Q11 "Having done CORE Advanced, I am now more confident that I can provide early management for...



	STRONGLY DISAGREE	DISAGREE	NEUTRAL	AGREE	STRONGLY AGREE	TOTAL	WEIGHTED AVERAGE
A seriously-ill adult	0.37% 22	0.07% 4	1.18% 70	37.24% 2,203	61.14% 3,617	5,916	4.59
A seriously-ill child	0.34% 20	0.22% 13	4.62% 273	44.70% 2,643	50.13% 2,964	5,913	4.44
Trauma	0.37% 22	0.25% 15	4.59% 271	45.57% 2,692	49.22% 2,908	5,908	4.43
Common conditions that could lead to cardiac arrest	0.37% 22	0.08% 5	1.74% 103	40.55% 2,396	57.25% 3,383	5,909	4.54