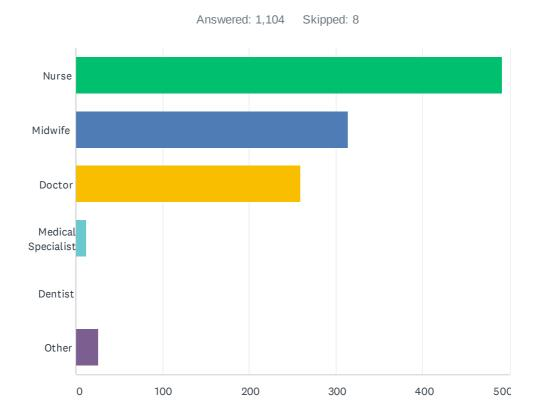
Q2 Which category best describes your occupation?

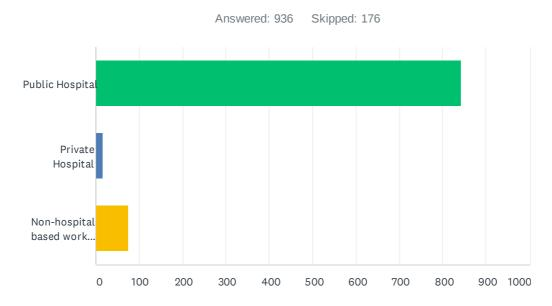


| ANSWER CHOICES | RESPONSES | |
|--------------------|-----------|-------|
| Nurse | 44.57% | 492 |
| Midwife | 28.44% | 314 |
| Doctor | 23.46% | 259 |
| Medical Specialist | 1.18% | 13 |
| Dentist | 0.00% | 0 |
| Other | 2.36% | 26 |
| TOTAL | 1 | L,104 |

| # | IF 'OTHER', PLEASE SPECIFY | DATE |
|----|----------------------------|--------------------|
| 1 | EMT | 7/9/2021 2:56 PM |
| 2 | Paramedic | 7/9/2021 2:55 PM |
| 3 | Anaethetist | 7/2/2021 1:56 PM |
| 4 | Lactation Consultant | 6/25/2021 10:24 AM |
| 5 | Anaesthetic Technician | 6/23/2021 12:40 PM |
| 6 | Paramedic | 6/23/2021 11:52 AM |
| 7 | Ambulance Officer | 6/23/2021 11:50 AM |
| 8 | Paramedic | 6/23/2021 11:47 AM |
| 9 | Resuscitation Coordinator | 6/22/2021 1:24 PM |
| 10 | Resuscitation Coordinator | 6/22/2021 1:23 PM |
| 11 | Paramedic | 6/11/2021 10:48 AM |

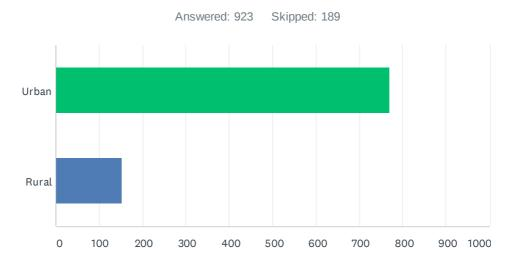
| | he NZ Resuscitation Council would like your feedback on the Newborn fee Support course | SurveyMonkey |
|----|--|---------------------|
| 12 | Paramedic | 6/11/2021 10:46 AM |
| 13 | Paramedic | 5/19/2021 7:59 AM |
| 14 | Anaesthetic Technician | 5/6/2021 2:07 PM |
| 15 | Medical Student | 3/30/2021 11:54 AM |
| 16 | Medical Student | 3/30/2021 11:52 AM |
| 17 | Anaesthetic Technician | 3/30/2021 11:22 AM |
| 18 | Anaesthetic Technician | 3/30/2021 8:23 AM |
| 19 | Nurse Practioner | 3/23/2021 10:39 AM |
| 20 | Anaesthetic Technician | 3/11/2021 2:50 PM |
| 21 | Lactation Consultant | 2/23/2021 11:00 AM |
| 22 | Paramedic | 12/23/2020 12:07 PM |
| 23 | Paramedic | 12/23/2020 12:03 PI |
| 24 | House Officer | 12/23/2020 8:01 AM |
| 25 | & Midwife | 12/21/2020 4:17 PM |
| 26 | Paramedic | 12/21/2020 3:34 PM |
| 27 | Paramedic | 12/21/2020 3:31 PM |
| 28 | SMO | 12/17/2020 11:01 A |
| 29 | Lactation Specialist Nurse | 12/17/2020 10:43 A |
| 30 | LMC Midwife | 11/19/2020 12:43 PI |
| 31 | 3rd year Nursing Student | 11/19/2020 12:41 PM |
| 32 | and Midwife | 11/19/2020 12:19 PM |
| 33 | and Nurse | 9/30/2020 11:35 AM |
| 34 | Educator | 9/30/2020 11:07 AM |
| 35 | and Nurse | 9/29/2020 4:04 PM |
| 36 | Plus Nurse | 9/14/2020 1:56 PM |
| 37 | plus Nurse | 9/14/2020 1:45 PM |
| 38 | Student Midwife | 9/14/2020 1:44 PM |
| 39 | Anaesthetic Technician | 8/12/2020 9:44 AM |

Q3 What is your primary work setting?



| ANSWER CHOICES | RESPONSES | |
|---------------------------------|-----------|-----|
| Public Hospital | 90.17% | 844 |
| Private Hospital | 1.82% | 17 |
| Non-hospital based work setting | 8.01% | 75 |
| TOTAL | | 936 |

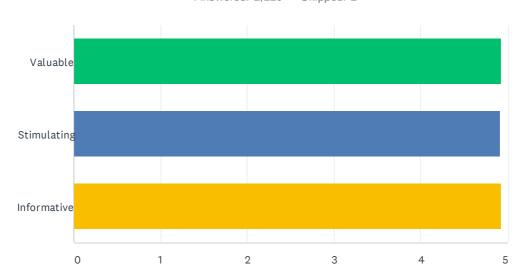
Q4 What is your primary work location?



| ANSWER CHOICES | RESPONSES | |
|----------------|-----------|-----|
| Urban | 83.42% | 770 |
| Rural | 16.58% | 153 |
| TOTAL | | 923 |

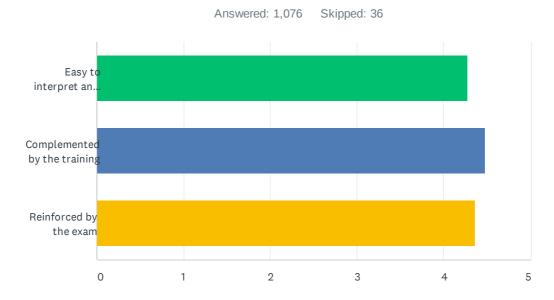
Q5 "Overall, the NLS course was...

Answered: 1,110 Skipped: 2



| | STRONGLY DISAGREE | | DISAGREE | NEUTRAL | AGREE | STRONGLY AGREE | TOTAL | WEIGHTED AVERAGE |
|-------------|----------------------|-------------|----------|-------------|---------------|-------------------|-------|---------------------|
| Valuable | | 1.71% 19 | 0.00% | 0.18% | 9.83% 109 | 88.28% 979 | 1,109 | 4.93 |
| Stimulating | | 1.73% 19 | 0.00% | 1.09% 12 | 15.65% 172 | 81.53% 896 | 1,099 | 4.92 |
| Informative | | 1.73% 19 | 0.00% | 0.55% | 12.65% 139 | 85.08% 935 | 1,099 | 4.93 |

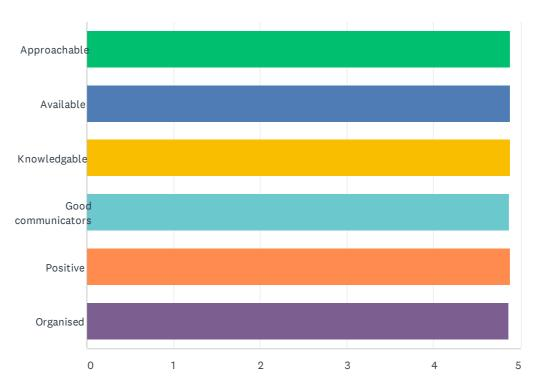
Q6 "I found that the pre-reading was...



| | STRONGLY DISAGREE | DISAGREE | NEUTRAL | AGREE | STRONGLY AGREE | TOTAL | WEIGHTED AVERAGE |
|------------------------------|----------------------|-------------|---------------|---------------|-------------------|-------|---------------------|
| Easy to interpret and apply | 0.75% 8 | 1.96% 21 | 9.54% 102 | 44.43% 475 | 43.31% 463 | 1,069 | 4.28 |
| Complemented by the training | 0.66% 7 | 0.28% | 5.52% 59 | 37.73% 403 | 55.81% 596 | 1,068 | 4.48 |
| Reinforced by the exam | 0.67% 7 | 0.77% | 10.34% 108 | 38.51% 402 | 49.71% 519 | 1,044 | 4.36 |

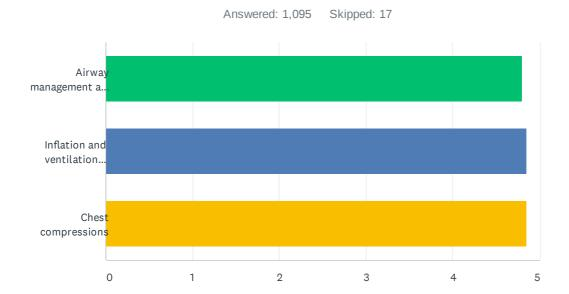
Q7 "Overall, the instructors were...

Answered: 1,109 Skipped: 3



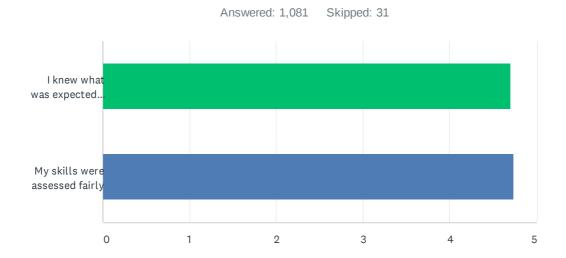
| | STRONGLY DISAGREE | DISAGREE | NEUTRAL | AGREE | STRONGLY AGREE | TOTAL | WEIGHTED AVERAGE |
|-----------------------|----------------------|----------|------------|--------------|-------------------|-------|---------------------|
| Approachable | 0.81% 9 | 0.00% | 0.18% | 8.21% 91 | 90.80% 1,007 | 1,109 | 4.88 |
| Available | 0.81% | 0.00% | 0.09% | 7.96% 88 | 91.13% 1,007 | 1,105 | 4.89 |
| Knowledgable | 0.82% 9 | 0.00% | 0.00% | 8.15% 90 | 91.03% 1,005 | 1,104 | 4.89 |
| Good communicators | 0.81% | 0.00% | 0.09% | 9.58% 106 | 89.51% 990 | 1,106 | 4.87 |
| Positive | 0.81% 9 | 0.00% | 0.27% | 6.97% 77 | 91.95% 1,016 | 1,105 | 4.89 |
| Organised | 0.81% 9 | 0.00% | 0.63% 7 | 9.05% 100 | 89.50% 989 | 1,105 | 4.86 |

Q8 "On the skills stations, I had a chance to practice and demonstrate the skill of...



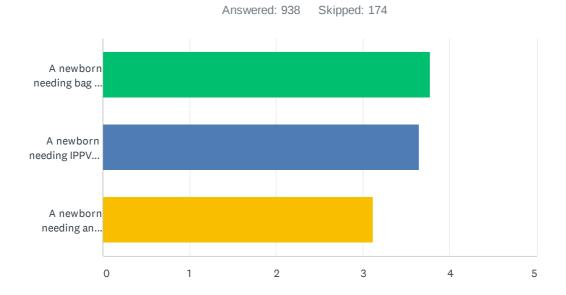
| | STRONGLY DISAGREE | DISAGREE | NEUTRAL | AGREE | STRONGLY AGREE | TOTAL | WEIGHTED AVERAGE |
|-----------------------------------|----------------------|----------|------------|---------------|-------------------|-------|---------------------|
| Airway management and CPAP | 0.73% 8 | 0.00% | 0.73% 8 | 15.28% 167 | 83.26% 910 | 1,093 | 4.80 |
| Inflation and ventilation breaths | 0.73% 8 | 0.00% | 0.00% | 12.19% 133 | 87.08% 950 | 1,091 | 4.85 |
| Chest compressions | 0.73% 8 | 0.00% | 0.09% | 11.85% 129 | 87.33% 951 | 1,089 | 4.85 |

Q9 "With the assessments, I felt that...



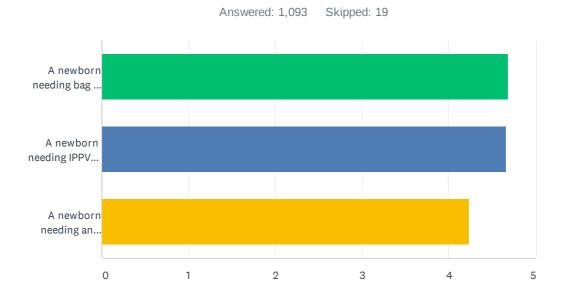
| | STRONGLY DISAGREE | DISAGREE | NEUTRAL | AGREE | STRONGLY AGREE | TOTAL | WEIGHTED AVERAGE |
|--------------------------------|----------------------|----------|------------|---------------|-------------------|-------|---------------------|
| I knew what was expected of me | 0.65% 7 | 0.00% | 0.83% 9 | 25.23% 272 | 73.28% 790 | 1,078 | 4.71 |
| My skills were assessed fairly | 0.66% 7 | 0.09% | 0.66% | 21.37% 227 | 77.21% 820 | 1,062 | 4.74 |

Q10 Before doing the course, I was confident that I could provide early management for ...



| | STRONGLY DISAGREE | DISAGREE | NEUTRAL | AGREE | STRONGLY AGREE | TOTAL | WEIGHTED AVERAGE |
|---|----------------------|---------------|---------------|---------------|-------------------|-------|---------------------|
| A newborn needing bag and mask ventilation | 3.62% 34 | 11.94% 112 | 16.74% 157 | 37.74% 354 | 29.96% 281 | 938 | 3.78 |
| A newborn needing IPPV and chest compressions | 4.91% 46 | 14.10% 132 | 18.59% 174 | 35.58% 333 | 26.82% 251 | 936 | 3.65 |
| A newborn needing an advanced airway | 12.62% 117 | 22.76% 211 | 25.24% 234 | 19.09% 177 | 20.28% 188 | 927 | 3.12 |

Q11 "Having done the NLS Course, I am now more confident that I can provide early management for ...



| | STRONGLY DISAGREE | DISAGREE | NEUTRAL | AGREE | STRONGLY AGREE | TOTAL | WEIGHTED AVERAGE |
|---|----------------------|-------------|---------------|---------------|-------------------|-------|---------------------|
| A newborn needing bag and mask ventilation | 0.37% 4 | 0.18% | 0.73% 8 | 27.36% 299 | 71.36% 780 | 1,093 | 4.69 |
| A newborn needing IPPV and chest compressions | 0.37% | 0.00% | 0.55% 6 | 30.00% 327 | 69.08% 753 | 1,090 | 4.67 |
| A newborn needing an advanced airway | 1.94% 21 | 3.51% 38 | 10.54% 114 | 36.51% 395 | 47.50% 514 | 1,082 | 4.24 |